


LIGHT DUTY RIGGING

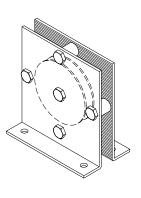
Light duty stand-up pulleys and mule pulleys are designed for rigging contour curtains, gym dividers, and other light weight loads. Rugged steel housings contain 2-1/2" or 4" diameter Nylatron GS sheaves with shielded ball bearings. Each style is available in single and multiple sheave configurations.

H & H Specialties also manufactures many standard and custom items for medium and heavy duty rigging. Contact the factory for further information.

Working Load Limits* (At 150 ft/min)

	,	,	
Model No.	Capacity	Model No.	Capacity
44-1	25#	44-6	110#
44-2	45#	44-7	120#
44-3	65#	44-8	125#
44-4	80#	44-9	125#
44-5	95#	44-10	125#

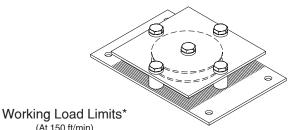




44 SERIES STAND-UP PULLEY

2-1/2" diameter Nylatron GS sheaves with shielded ball bearings mounted between 12 gauge steel side plates. Grooved for 1/4" rope.

Available up to 10 sheaves.



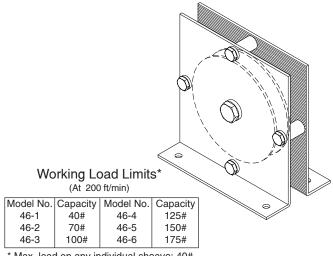
(710 10111111)						
Model No.	Capacity	Model No.	Capacity			
45-1	25#	45-4	80#			
45-2	45#	45-5	90#			
45-3	65#	45-6	100#			

^{*} Max. load on any individual sheave: 25#

45 SERIES MULE PULLEY

2-1/2" diameter Nylatron GS sheaves with shielded ball bearings flush mounted to 10 gauge steel plate. Grooved for 1/4" rope.

Available up to 6 sheaves.

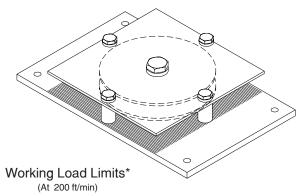


^{*} Max. load on any individual sheave: 40#

46 SERIES STAND-UP PULLEY

4" diameter Nylatron GS sheaves with shielded ball bearings mounted between 12 gauge steel side plates. Grooved for 3/8" rope.

Available up to 6 sheaves.



Model No.	Capacity	Model No.	Capacity
47-1	40#	47-4	110#
47-2	70#	47-5	120#
47-3	100#	47-6	125#

^{*} Max. load on any individual sheave: 40#

47 SERIES MULE PULLEY

4" diameter Nylatron GS sheaves with shielded ball bearings flush mounted to 1/4" steel plate. Grooved for 3/8" rope.

Available up to 6 sheaves.

38 Rev. 02/01

\bigcirc 0 0 **DIMENSION DRAWINGS** 1/4**"**Ø TYP. 4 1/2" C TO C 7/16 7/16" 7 7/16" 1/4"Ø TYP. 4 \bigcirc 7/16 7/16**"** 7/16* 7/16" No. 44-6 Stand-up Pulley No. 45-6 Mule Pulley 3 3/4" - \bigcirc 0 0 \bigcirc \bigcirc 1/4"Ø TYP. 4 7/16" 7/16 7/16**"** |7/16" No. 44-1 Stand-up Pulley No. 45-1 Mule Pulley 1/4"Ø TYP. 4 \bigcirc 1/2" 8 0 \bigcirc 0 0 1/2" 5-3/4" -/4"Ø TYP. 4 \bigcirc 1/2" 9/16 No. 47-1 Mule Pulley No. 46-1 Stand-up Pulley

Rev. 02/01 39